



## SYREETA CONVERTIBLE CHAIR

The most compact chair on the market

Comfortable two sleeping widths available

Adaptable Various options available

Versatile Chair-bed with three positions: seated/lying down/chaise longue

The SYREETA companion bed is every bit as comfortable as a lounge chair.

This multi-purpose, convertible chair is ideal for visitors, offering a comfy seat and the comfort of a real bed.

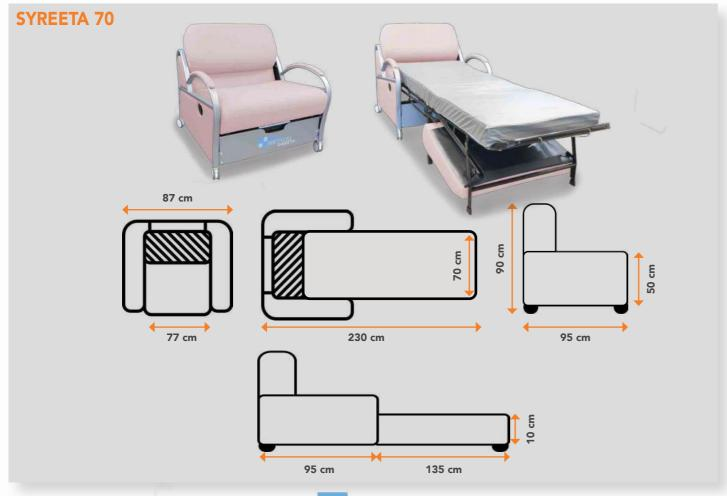


# SYREETA

### SYREETA DIMENSIONS

2.5	LENGTH	WIDTH	HEIGHT	MATTRESS	SEAT
SYREETA 70	90 cm (folded) 230 cm (open)	87 cm	90 cm	188 x 70 x 10 cm	H. 50 cm D. 60 cm
SYREETA 80	90 cm (folded) 230 cm (open)	99 cm	96 cm	188 x 78 x 10 cm	H. 50 cm D. 60 cm

### Operational reliability load: 160 kg



Our EXTRA-BED range is suited to Maternity, Pediatric and Neonatal units, as well as any other department where companions may be present. Combining comfort, ergonomics and style, our products are designed to accommodate and meet the needs of companions, parents, and caregivers.

Convertible chair-bed with steel frame. All panels and cushions are retractable for cleaning and repairs.

- Independent seat on crisscross elastic webbing
- Slim armrests
- Sleeping berth: 195 cm long
- Seat made from 35 kg/m³ high resiliency complex foams (Dacron and HR)
- 4 wheels (ø 80 mm) with independent brakes
- M2 flame retardant cover, 10 color options
- HR foam mattress with a density of 35 kg/m³, 10 cm thick
- Bed base: straps on seat/welded metal wire mesh on spring







Wheels (ø 80 mm) with independent brakes



Slim armrests

#### Faux leather covers: VALENCIA M2

#### SOOTHING



107-40033

**TAUPE** 

107-0034



107-1048



107-2114

REFRESHING



107-4042



107-2108



**TEAL** 107-2119

ENERGIZING



107-50013



107-6003



**SAFRAN** 107-6012

Composition: Vinyl/Urethane Topcoat Weight: 650 g/m<sup>2</sup> Width: 137.00 cm


Length of parts ≈ 30 lm >300,000 Martindale cycles











REFERENCE	NAME
FC100	Reading light + USB port
FC101	Light beams
FC102	Fixed headrest
FC107	2 soft cushions
FC110	Manual recliner with adjustable backrest
FC111	Storage compartment



Reading light + USB port FC100



Fixed headrest FC102



2 soft cushions FC107



Light beams FC101



Manual recliner with adjust-able backrest FC110



Storage compartment FC111

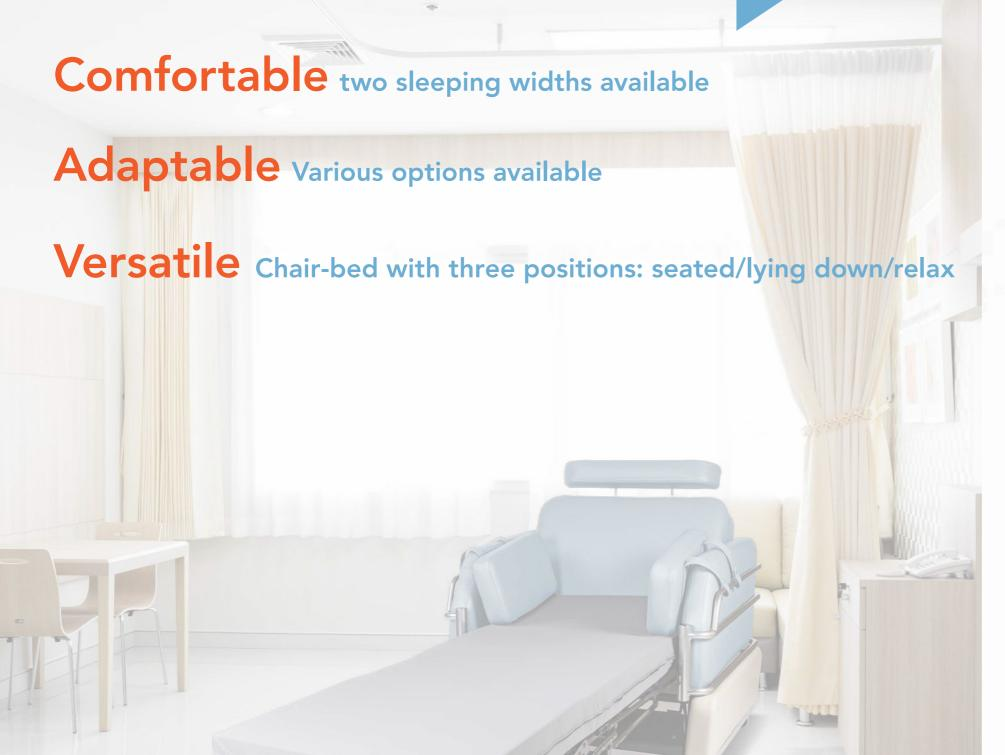


Adjustable height MATERNA crib Please refer to our portable holders range

# FERGUS CONVERTIBLE CHAIR

The FERGUS companion bed is every bit as comfortable as a lounge chair.

This multi-purpose, convertible chair is ideal for visitors, offering a comfy seat and the comfort of a real bed.



FERGUS

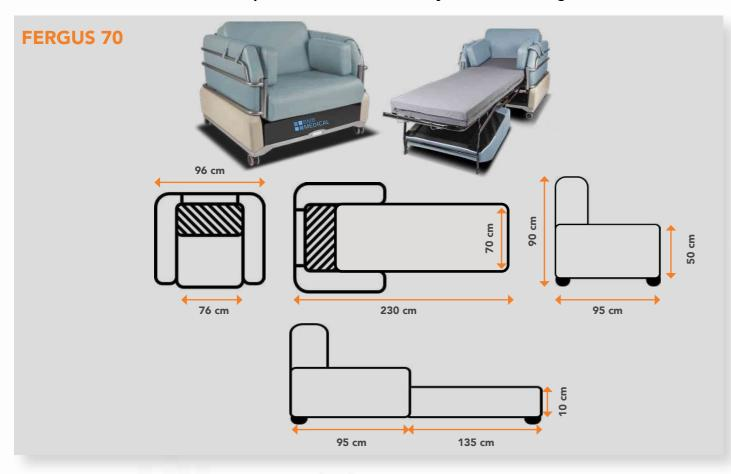
HOME



### FERGUS DIMENSIONS

1.5	LENGTH	WIDTH	HEIGHT	MATTRESS	SEAT
FERGUS 70	90 cm (folded) 230 cm (open)	96 cm	90 cm 110 cm (head- rest)	188 x 70 x 10 cm	H. 50 cm D. 60 cm
FERGUS 80	90 cm (folded) 230 cm (open)	106 cm	90 cm 110 cm (head- rest)	188 x 78 x 10 cm	H. 50 cm D. 60 cm

### Operational reliability load: 160 kg



Our EXTRA-BED range is suited to Maternity, Pediatric and Neonatal units.

Combining comfort, ergonomics and style, our products are designed to accommodate and meet the needs of companions, parents, and caregivers.

Convertible chair-bed with steel frame. All panels and cushions are retractable for cleaning or repairs.

- Independent seat on crisscross elastic webbing
- Retractable armrests
- Sleeping berth: 195 cm long
- Seat made from 35 kg/m³ high resiliency complex foams (Dacron and HR)
- 4 wheels (ø 80 mm) with independent brakes
- M2 flame retardant cover, 10 color options
- HR foam mattress with a density of 35 kg/m³, 10 cm thick
- Bed base: straps on seat/welded metal wire mesh on spring
- Ginkgo Mastic cover on bottom sides

Wheels (ø 80 mm) with independent brakes



HR35 mattress + Removable flame retardant PU cover



Ginkgo Mastic cover on bottom sides



Faux leather covers: VALENCIA M2

#### SOOTHING





107-0034





REFRESHING







NIGHT 107-2119 107-2108

ENERGIZING



107-50013

107-40033



107-6003






107-6012

Composition: Vinyl/Urethane Topcoat Weight: 650 g/m<sup>2</sup> Width: 137.00 cm

Length of parts ≈ 30 lm >300,000 Martindale cycles













REFERENCE	NAME
FC100	Reading light + USB port
FC101	Light beams
FC103	Adjustable headrest
FC106	2 soft cushions
FC110	Manual recliner with adjustable backrest
FC111	Storage compartment with Ginkgo Mastic cover



Reading light + USB port FC100



Adjustable headrest FC103



2 soft cushions FC106



Light beams FC101



Manual recliner with adjust-able backrest FC110



FC111 "Mastic" storage compartment



# Easy to use

# Comfortable full armrests

Lockable storage **compartment** 

The CLASSIQ companion bed is the narrowest chair-bed (83 cm) in our product range.

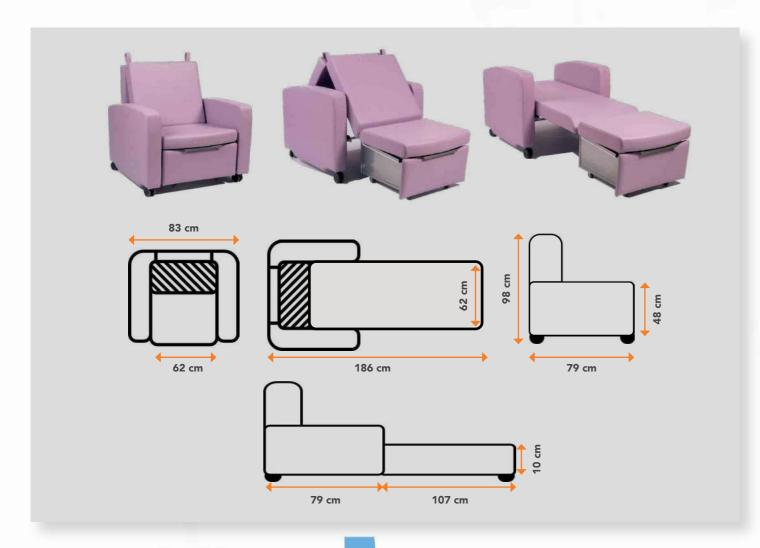
Ideal for small rooms in Maternity, Neonatal or Pediatric units.



## CLASSIQ DIMENSIONS

2.5	LENGTH	WIDTH	HEIGHT	BERTH	SEAT
OVERALL	79 cm (folded) 186 cm (open)	83 cm	98 cm	186 x 62 x 10 cm	H. 48 cm D. 49 cm

### Operational reliability load: 150 kg



Our EXTRA-BED range is suited to Maternity, Pediatric and Neonatal units.

Combining comfort, ergonomics and style, our products are designed to accommodate and meet the needs of companions, parents, and caregivers.

### Convertible chair-bed

- M1 flame retardant Gingko upholstery
- 4 omnidirectional wheels with brakes (75 mm)
- Storage compartment under the seat (key lock closure)
- Comfortable fixed armrests
- Plywood internal frame

### HR foam with 35 kg/m³ density.





Wheels (ø 75 mm) with independent brakes

### Standard covers: M1 fire retardant Ginkgo faux leather

pen ink, coffee, wine, eosin or colorants from jeans to prevent permanent staining of the coated fabric.

Composition: 85% PVC, 15% Cotton Weight: 830 g +/- 40 g/m<sup>2</sup> Width: 138 / 140 cm Length of parts ≈ 30 lm



FIRE RATING M1 (NFP 92503) BS 5852 crib 5 B2 (DIN 4102) EN 1021.1-2-3 EN 13501-1 IMO A652 JAR 25 / FAR 25.853



Color shown: Lilas 013 32 008











CLASSIQ





013 32 043





- Chair-bed with steel frame

- HRfoam with 35 kg/m³ density.

### Comfortable armrests





Storage compartment under the seat (key lock closure)

Aigue Marine 013 32 012

**Endive** 013 32 032

Menthe 013 32 042



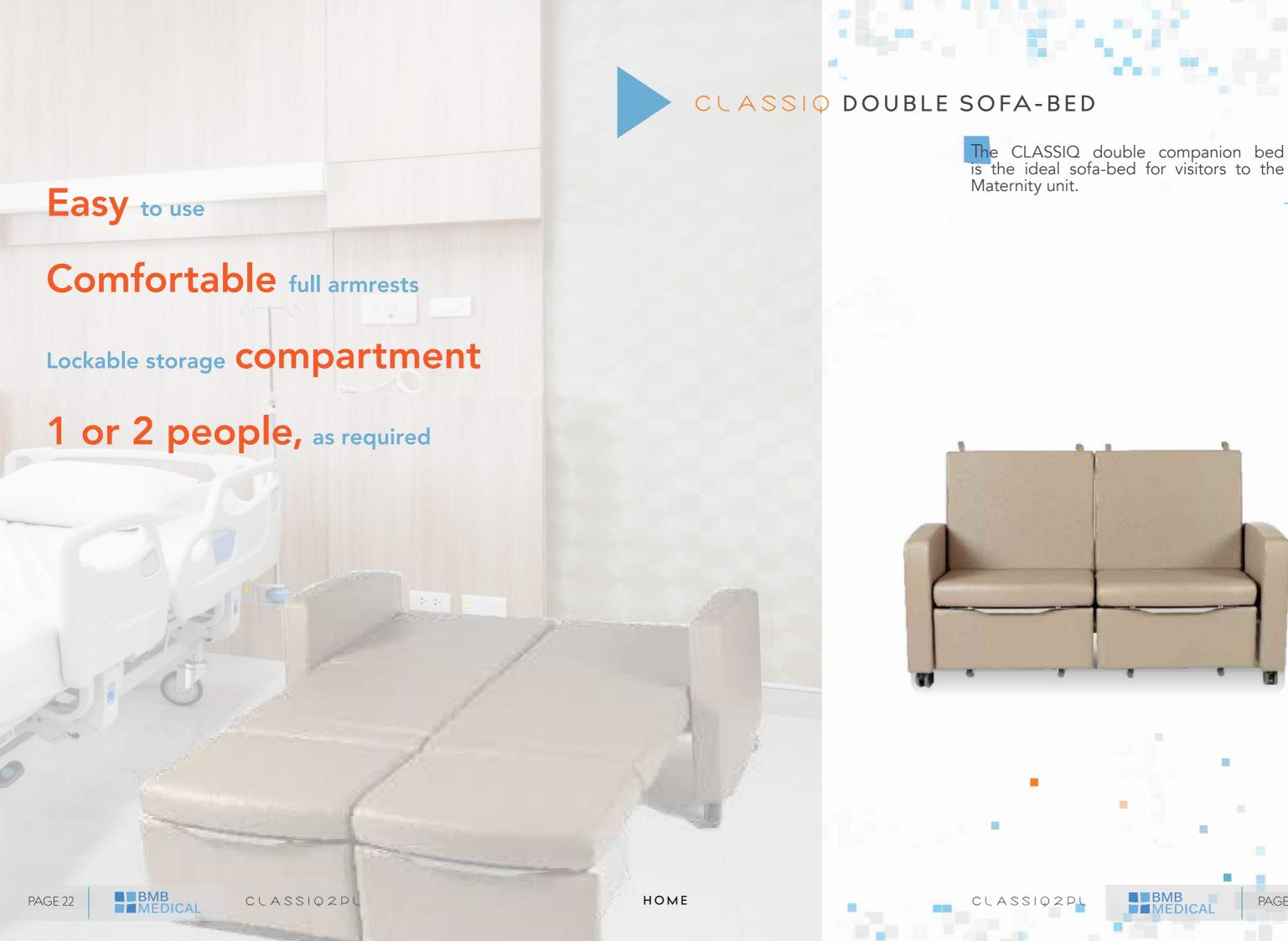
013 32 014



REFERENCE	NAME	
<b>TENCOUSSIN</b>	Comfortable triangular cushion	



Comfortable triangular cushion TENCOUSSIN

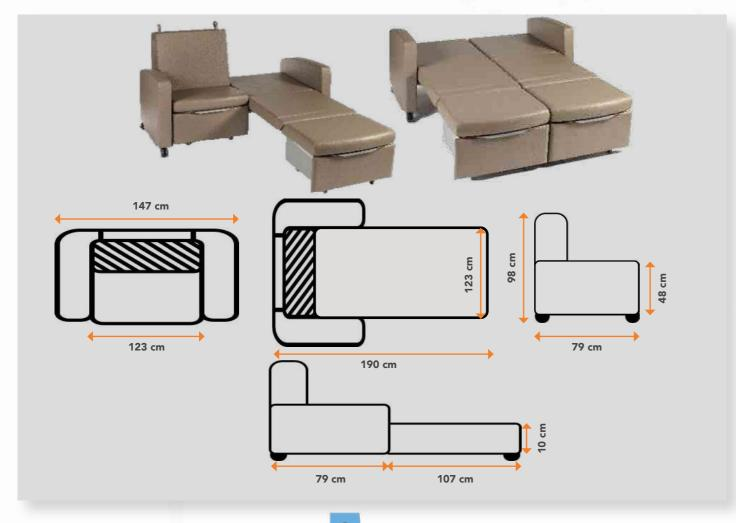


# LASSI

## CLASSIQ2PL DIMENSIONS

1.5	LENGTH	WIDTH	HEIGHT	BERTH	SEAT
OVERALL	79 cm (folded) 186 cm (open)	147 cm	98 cm	190 x 123 x 10 cm	H. 48 cm D. 49 cm

#### Operational reliability load: 150 kg



Our EXTRA-BED range is suited to Maternity, Pediatric and Neonatal units.

Combining comfort, ergonomics and style, our products are designed to accommodate and meet the needs of companions, parents, and caregivers.

Sofa transforms into a bed

- Sofa-bed with steel frame
- M1 flame retardant Gingko upholstery
- 4 omnidirectional wheels with brakes (75 mm)
- Storage compartment under the seat (key lock closure)
- Comfortable fixed armrests
- HRfoam with 35 kg/m³ density.
- Plywood internal frame

Wheels (ø 75 mm) with independent brakes





Can be made into a single or double bed

HR foam with 35 kg/m³ density.





Storage compartment under the seat (key lock closure)

### Standard covers: M1 fire retardant Ginkgo faux leather

commercially-available and stain not included in NF French standards, as well as all recommended pen ink, coffee, wine, eosin or colorants from jeans to prevent permanent staining of the coated fabric.

Composition: 85% PVC, 15% Cotton Weight: 830 g +/- 40 g/m<sup>2</sup> Width: 138 / 140 cm Length of parts ≈ 30 lm



FIRE RATING M1 (NFP 92503) BS 5852 crib 5 B2 (DIN 4102) EN 1021.1-2-3 EN 13501-1 IMO A652 JAR 25 / FAR 25.853 CATB 117



Color shown: Taupe 013 32 043



Citrouille

013 32 015



Begonia 013 32 046



Aigue Marine 013 32 012



Endive

013 32 032



013 32 042





013 32 008

013 32 014











REFERENCE	NAME
TENCOUSSIN	Comfortable triangular cushion



Comfortable triangular cushion TENCOUSSIN

BMB MEDICAL

### MAX MOBILE FOLDING BED

Permissible weight of 200 kg

# **Excellent mobility**

Designed for intensive use

Ideal for facilitating daily decontamination

The MAX companion bed is ideal for overnight visitors to your facility.

Its PVC mattress support replaces wooden slats or electro-welded mesh, which considerably reduces breakages.

Easy to unfold and designed for intensive use, the Max has been designed and developed to meet the needs of companions as well as nursing staff.



HOME



### MAX80 DIMENSIONS

1.6	LENGTH	WIDTH	HEIGHT	MATTRESS
OVERALL	38 cm (folded) 204 cm (open)	81 cm	112 cm (folded) 42 cm (open)	198 x 75 x 10 cm

### Operational reliability load: 200 kg



Our EXTRA-BED range is suited to Maternity, Pediatric and Neonatal units.

Combining comfort, ergonomics and style, our products are designed to accommodate and meet the needs of companions, parents, and caregivers.

Folding mobile bed with aluminum frame. The entire frame can be disassembled for repairs.

- Folding bed intended for intensive hospital use
- 4 wheels ø 80 mm with independent brakes
- HR foam mattress with a density of 35 kg, 10 cm thick
- M1 fire retardant polyurethane mattress cover
- Aluminum frame
- Oxidized steel feet
- Mattress support made from white synthetic material, ideal for daily cleaning

HR35 mattress + Removable flame retardant PU cover





Easy to open



Wheels (ø 80 mm) with independent brakes



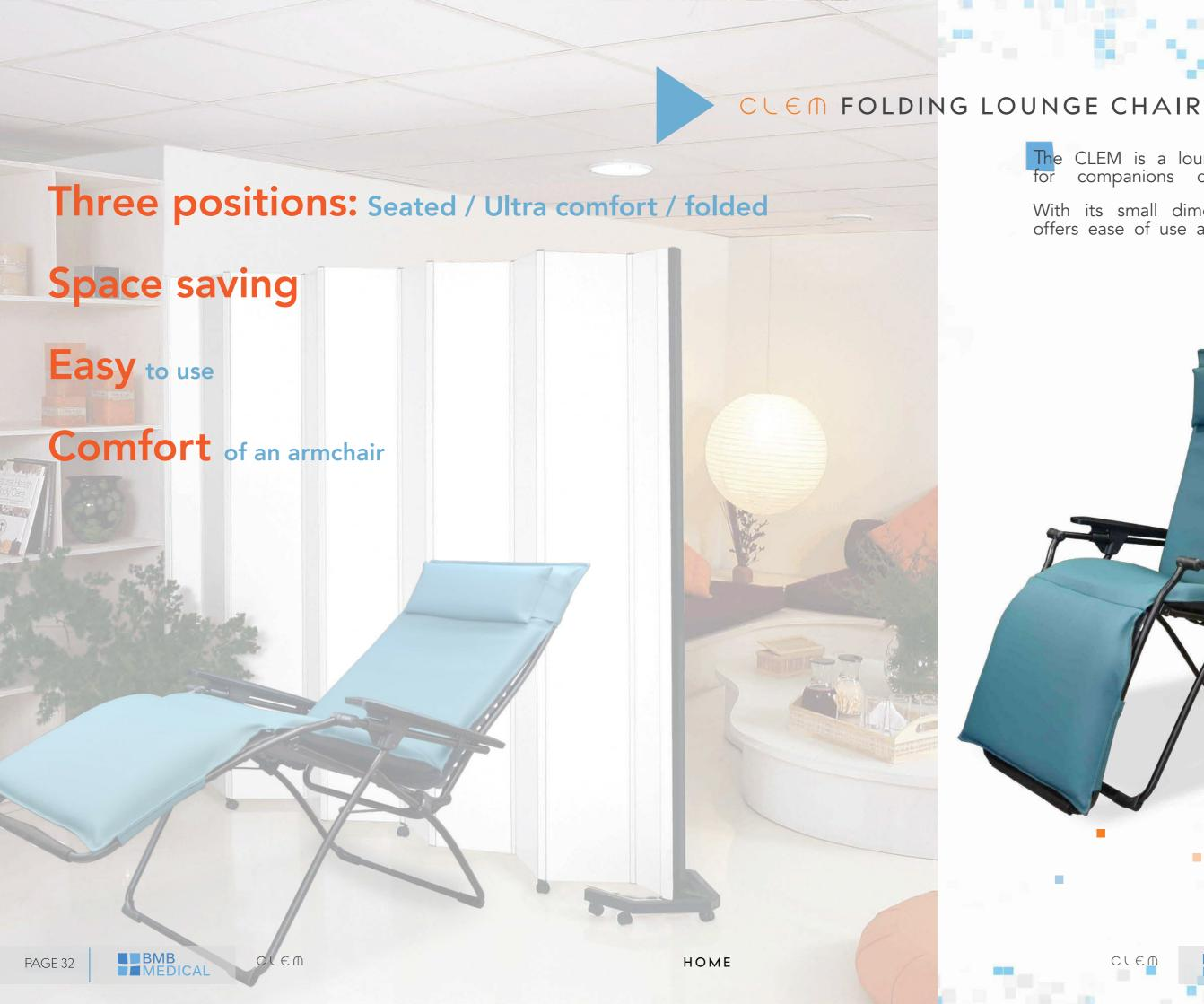
Mattress support made from white synthetic material











The CLEM is a lounge chair designed for companions or custodial staff.

With its small dimensions, the CLEM offers ease of use and saves on space.





### **CLEM DIMENSIONS**

16	LENGTH	WIDTH	HEIGHT
OVERALL	85 cm (chair positon) 162 cm (lying position)	70 cm	115 cm (chair positon) 80 cm (lying position) 98 cm (folded)
MATRESSES	155 cm	70 cm	

#### Operational reliability load: 140 kg



Our EXTRA-BED range is suited to Maternity, Pediatric and Neonatal units.

Combining comfort, ergonomics and style, our products are designed to accommodate and meet the needs of companions, parents, and caregivers.

Foldable relaxation chair with steel structure. All the cushions are retractable for cleaning or repairs.

- Manual folding relaxation chair
- Reclining, with ultra-comfort position: places the legs slightly above the heart to provide optimal well-being.
- Steel structure ø 20 mm.
- Foam HR 25 Kg 7 cm thick
- Fixed black polypropylene armrests
- Retractable headrest
- High stability
- Foldable

25 kg/m³ HR foam - 7 cm thick

M2 fire retardant cover

- Fireproof M2 coating, 10 colors
- Chair weight: 9 kg

### Fixed black polypropylene armrests



Retractable headrest



Faux leather covers: VALENCIA M2

#### SOOTHING



107-40033

107-50013



107-0034



107-1048



107-2114



TITAN



NIGHT 107-2119 107-2108

ENERGIZING





107-6003



107-6012

Composition: Vinyl/Urethane Topcoat Weight: 650 g/m<sup>2</sup> Width: 137.00 cm

107-4042

 $\underline{Length\ of\ parts}\approx 30\ lm$ >300,000 Martindale cycles





PAGE 34

CLEM





# VALENCIA M2

### SOOTHING



107-4003



**TAUPE** 

107-0034



107-1048



ROSÉ 107-2114

### REFRESHING



107-4042





NIGHT 107-2108

TEAL 107-2119

### ENERGIZING







OLIVE 107-5001

**NECTARINE** 107-6003

**SAFRAN** 107-6012

# COLOR CHART



FIRE RATING
NF P 92-503/M2

COMPOSITION: Vinyl/Urethane Topcoat

WEIGHT: 650 g/m2 WIDTH: 137.00 cm

LENGTH OF PARTS ≈ 30 lm FINISHES AND TREATMENTS

- Antibacterial protection
- Antifungal protection
- Antimycotic protection
- PERMABLOK3®
- Stain-resistant finish
- > 300,000 Martindale cycles (EN ISO 12947: 1999 Part 2)
- Cold crack -23°C
- Mold-resistant back and front
- UV resistance: XENOTEST DIN 54004/NTC 1479
- EN 71-3 Toy Safety Standard (migration of certain elements)
- 2005/84/EC (phthalates in toys and childcare articles)
- Resistant to sulfide stains
- Antistatic finish







**GREEN MEDICAL** Medizintechnik J. Schmuck Furth 25, A - 8755 St. Peter ob Judenburg